

## How to add or Update your Remit to Details to your Tungsten Network Account

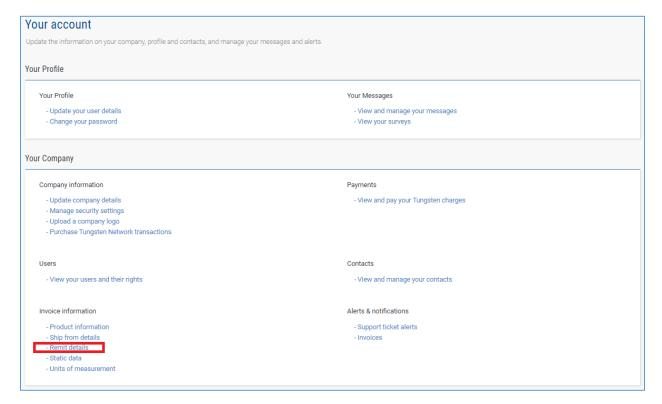
This guide will show you how to add and update your remit details on your webform account. If you use integrated solution and need assistance with updating your remit to details on your invoices please contact the Tungsten network support team.

Please note you must also notify buyer directly if your Bank details have changed.

- 1. Log on to the Tungsten Network Portal at www.tungsten-network.com/login
- 2. Once you have logged in click on Your Account on the top right hand corner of the page

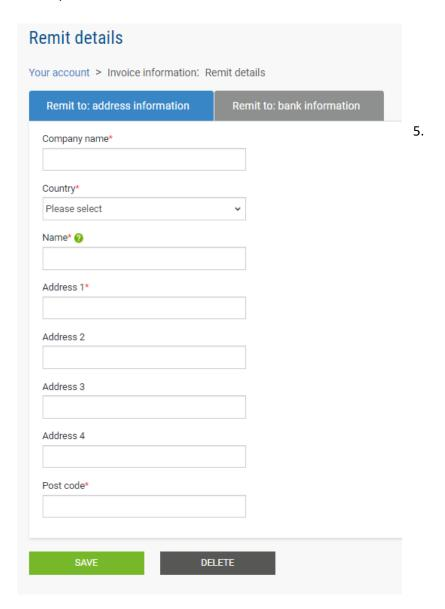


## 3. Select Remit Details under the Invoice information section



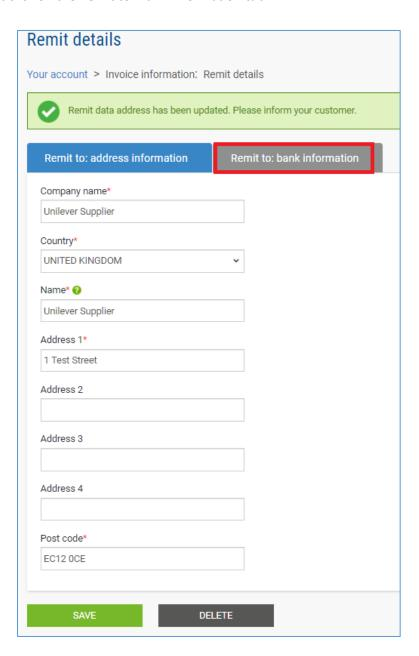


4. Enter your Remit to address and click Save.



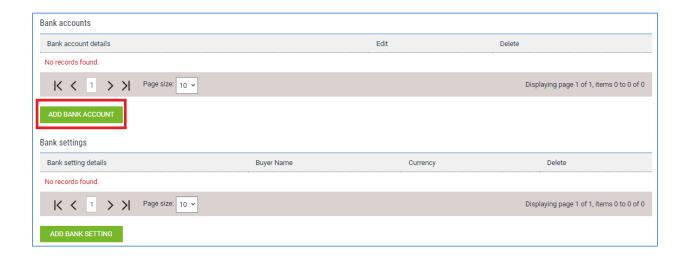


5. Next click on the Remit to: Bank Information tab

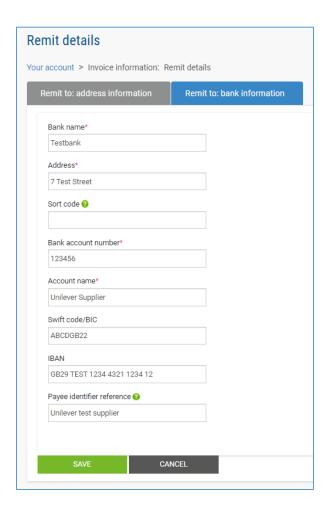




6. Click on Add Bank Account

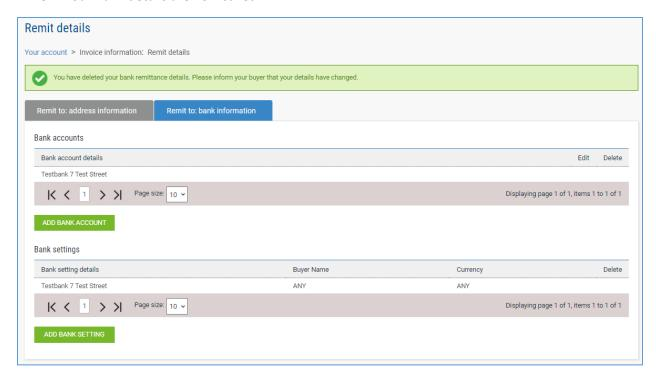


7. Add your Bank and account details and click save

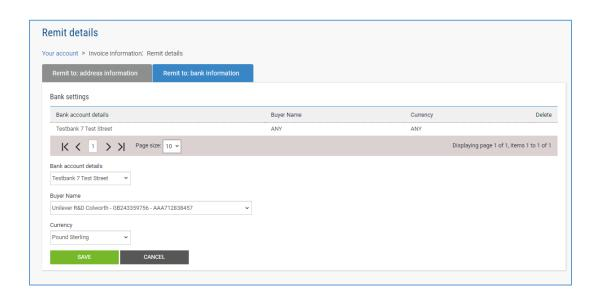




8. Your Bank details are now saved

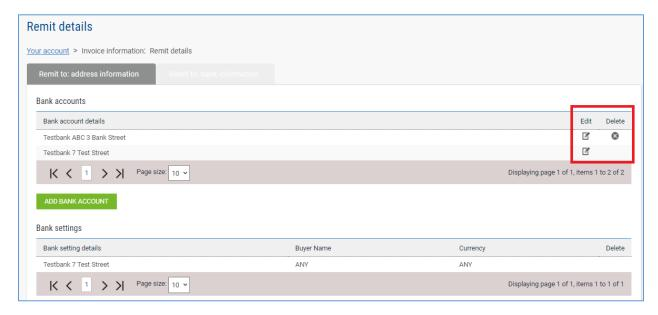


9. You can add additional Bank account details if you wish by clicking Add Bank Account. And you can also create Bank Settings, by clicking on Add Bank Setting. This allows you to set which bank account details should apply to which of your customers.





10. You can also amend or delete bank account details any time by clicking on Your Account --> Remit details-->Remit Bank Information and then using the Edit / Delete buttons



Further resources for Unilever suppliers using Tungsten Network:

Unilever's microsite on the Tungsten Network: <a href="https://www.tungsten-network.com/unilever/">https://www.tungsten-network.com/unilever/</a>

**Further guides for Unilever suppliers:** <a href="https://www.tungsten-network.com/customer-campaigns/Unilever/faqs-and-documentation/">https://www.tungsten-network.com/customer-campaigns/Unilever/faqs-and-documentation/</a>

**Tungsten Network support phone numbers:** <a href="https://www.tungsten-network.com/customer-campaigns/unilever/support/">https://www.tungsten-network.com/customer-campaigns/unilever/support/</a>

Tungsten Network FAQ's: <a href="https://www.tungsten-network.com/faqs/">https://www.tungsten-network.com/faqs/</a>