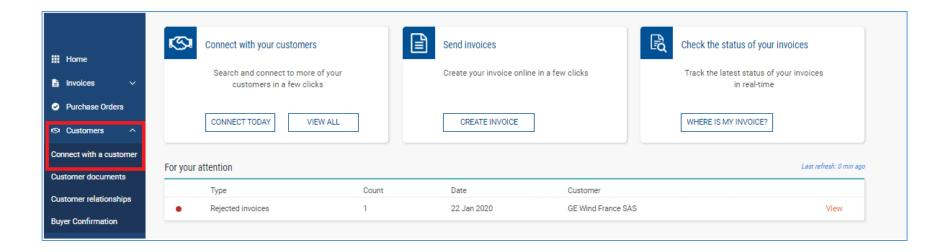


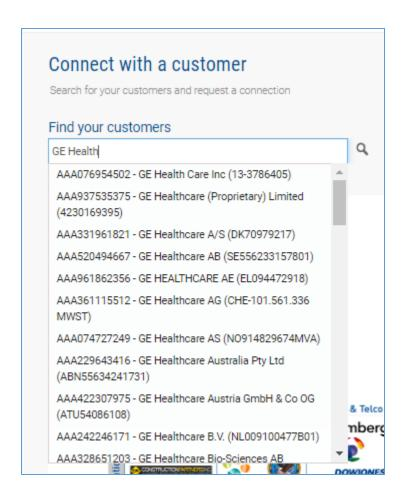
HOW TO CONNECT TO YOUR CUSTOMERS ON THE TUNGSTEN NETWORK PORTAL

- 1. Please login in at www.tungsten-network.com/login
- 2. Once you have logged in click on **Customers \rightarrow Connect with a Customer** on the left hand side of the screen





3. Search for your customer by typing their company name in the search Field. Click on the company once you have found it click on the company name





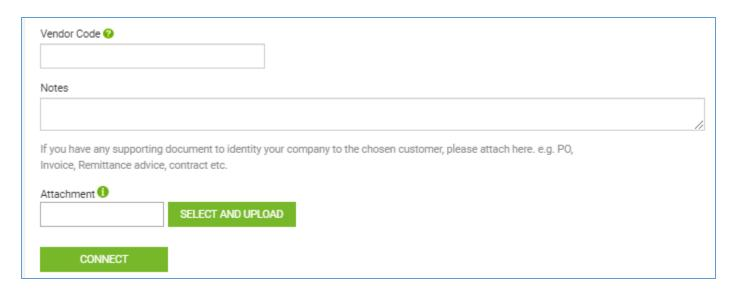
4. The company you have selected will now appear. If you wish to add multiple connections click on Show Group and select additional buyers

You have selected:	
Company Name:	GE Health Care Inc
Vat/Tax Number:	13-3786405
Country:	United States
TN Number:	AAA076954502
View group This account is part of a group. This option allows you to select additional accounts to the one shown above. SHOW GROUP	





5. If you have your GE vendor number or any relevant attachments, please add them and click Connect



6. You will now be given a reference number. Tungsten Network support will contact your buyer to confirm the connection should be added and will provide you with updates.

Your reference number is 00225054 and you can click here to review the status of your request.